

Keyboard Guide

Flight Controls					Ship, Systems & Status Controls							
F1	1	Forward (front) view		٧	External views ²	Ī	F1	1	Launch the ship		F2	2 Game Menu [‡]
F2	2	Aft (rear) view		z	Cycle IFF Scanner zoom ³		F3	3	Ship Outfitting ‡	F3	F3	3 Ships For Sale [‡]
F3	3	Port (left) view	11	Z	Reset IFF Scanner zoom		F5	5	Commander's Profile	F5	F5	5 5 Ship's Manifest
F4	4	Starboard (right) view		١	Cycle Space Compass target †4		1	1	Move cursor up / down the list ‡	Î	Ctrl	N Previous special equipment [†]
1	1	Pitch down (dive) / up (climb)	11	١	Cycle Space Compass backwards †4		Enter		Select the highlighted entry	Î	N	Next special equipment [†]
←	\rightarrow	Roll clockwise / anticlockwise	Î	L	Contact Station Traffic Control 5		Tab	0	Fast-activate special equipment [†]	N		B Activate special equipment ^{†9}
,		Yaw (turn) left / right		С	Activate Docking Computer†				 Navigatio	n Co	ontr	rols
Ctr I		Fine control of pitch, roll and yaw	Î	С	Activate Fast Docking Computer †6	L	F6 F6	6			ows	
W	S	Speed increase / decrease		S	Turn off the music while docking	L	F6	6			Up	Zoom chart in
I		Witchspace Fuel Injectors †	Î	D	Dump one cargo canister 7		F7	7		H	Dn	Zoom chart out
J		Engage Jump (torus) drive	11	R	Rotate through the manifest ⁷	Γ			mme/system information view	H		nced Navigation – cycle route mode †
Н		Hyperspace jump		`	Show the communication log	L	= "		d Navigation – highlight mode †	\vdash		Return cursor to current system
G		Galactic Hyperspace jump †1	Esc	Esc	Launch Escape Pod †	_ 1			5 5			ill automatically move the cursor to
;		Cycle current MFD ⁸	:		Select next MFD ⁸	t	o move t	he c		d. Úse	Alt +	natches the text, use shift-arrow keys - left / right arrow keys to select the em data screen.
		Combat	Con	trols	5				Ship-Station Int			
A		Fire laser	+	-	Cycle to next / previous target †		F4 4	7	st available interfaces ‡	1		Move cursor up / down the list ‡
Т		Missile target seek	R		Activate ID recognition		Enter	_	tivate selected interface‡		→	
М		Fire missile (if locked)	E		Activate ECM system [†]	L	Enter	A	tivate selected interface.	_	_ →	Move between pages on list
U		Unlock missile target	_		Toggle weapon lockdown				Other Control	s - A	AII S	ystems
Y		Cycle through available missiles †	11	т	Target nearest incoming missile		Р	Pa	use the game	0		Turn the HUD off / on while paused
		Commodities I	Mark	et C	ontrols		<u>î</u> F	To	ggle the game frame rate display	*		Capture a screen shot
F8	8	Commodities Market	<u> </u>	1	Move cursor up / down the list ‡		<u>î</u> M		ggle mouse flight control in full	11	Ctrl	M Toggle mouse flight control in full
F8	F8	8 8 Commodity Details	—	→	Buy / sell one unit of commodity ‡	Г	Caps Loci	\neg	reen mode (roll on x-axis) ggle freelook camera in ext. view			screen mode (yaw on x-axis)
En	ter	Buy / sell maximum amount ‡			ŕ	_	Jupa LUCI		ggie neelook camera in ext. View			
Note:	holdi	」 ing shift while buying or selling will al	so buy	or se	ell the maximum amount.		Other Controls - System Specific				n Specific	
						Ī	Ctrl H	F	Toggle window / full screen mode	*	Q	Quit the game (Mac)
							F1	2	Toggle window / full screen mode	Î	Q	Quit the game (PC / Linux)

	Notes
X	Tap this key twice

F2 Function key ☆ Shift key

₩ Mac Command key

ctrl Ctrl kev

- This function is only available when the appropriate equipment is installed.
- ‡ Only GCW Stations support all of these functions. Other anchorages may only carry a limited range.
- Galactic Hyperdrives are one time use only. To jump again another drive must be bought.
- 2 The key cycles through the available external views of your craft. Ships featured in OXPs may not have external views available.
- The key cycles through the five magnification setting of the IFF Scanner.
- See the Space Compass section on the next page for more information.
- The key requests a docking window from station launch control. Use the same key to cancel or renew a request.
- Usually allowed at GCW Stations only
- Unless the cargo is selected by the commander, this will dump one unit from the first commodity listed in your manifest.
- MFDs are multi-function displays which can be configured to show information from various equipped items. Different HUDs will have different numbers of MFDs available
- Function of N and B keys varies with equipment. Not all equipment defines functions for both keys. See OXP documentation for more information.

This reference sheet makes several references to 'OXPs'. Oolite eXpansion Packs can add extra missions, equipment, ships or change the game mechanics. These packs are not part of the standard game and will not be covered by this sheet. For more information on them and how to install them, visit the Oolite Wiki.

Attention non-UK keyboard users

Some keys may vary from the ones listed here. If you are having issues, check both Oolite Wiki and Oolite BBS for information and advice.



1 Speed

This is a percentage gauge showing how fast the ship is travelling relative to its maximum speed.

Roll and Pitch

The diamonds show how much the ship is anti/clockwise rolling and climbing/diving relative to its maximum turn

Some ships and HUDs may also feature a Yaw indicator. It functions exactly the same way as the Roll and Pitch units.

Energy Banks

The multiple meters of the Energy Banks show how much energy you have available for ship systems. Recharging your shields, firing your lasers or ECM and direct hits to the ship's hull will drain the banks. If completely drained, the collapse of the energy banks destroys the ship. The number and size of energy banks installed is dependent on the model of ship being flown.

Shields

The front (FWD) and rear (AFT) shields, where the bar length equals the shield strength. As the shields weaken, the risk of weapons fire penetrating the shield increases. Any penetration will result in energy drain. along with the risk of equipment damage and the destruction of cargo.

5 Fuel

A gauge displaying how much witchspace fuel is available. If a destination has been selected for a hyperspace jump, a marker line will show how much you need to activate the drive.

Cabin Temperature

This gauge shows the ship's life support temperature. Exposure to excessive amounts of heat will overload the life support resulting in the crew's death.

Laser Temperature

Displays the heat level of the active laser. Continuous fire raises the laser temperature. An overheated laser will shut down, requiring a cool-down period before it will fire again.

8 Altitude

Shows the proximity of a nearby planet or sun. Exposure to excessive atmospheric and gravitational pressures of such bodies will destroy the ship.

Missiles

These icons show what types of, and how many, missiles or other pylon-mounted devices you are carrying, and which one is active (yellow border). When a weapon has been locked on to the target, its icon turns red.



Empty pylon



Active standard missile



Target seeking ECM hardened missile



Quirium cascade mine target locked

Should you see a yellow/red square replacing the missile information, this means that you have used ID Recognition without a missile being active. Installing additional equipment will allow you to keep a target lock with one missile while target seeking with another.

OXPs may add additional pylon-based equipment for purchase. See the OXP documentation for more information.

10 Fuel Scoop

The Fuel Scoop icon will be added to the HUD when one is fitted to the ship. When the fuel scoop is active, the icon strobes. If the tail of the icon becomes red, then your cargo bay is full and any new object scooped will be destroyed.

11 Station Aegis

The Station Aegis is the area of space around a GCW station where its Vipers will provide protection to your ship should you come under attack.

12 Threat Indicator

This is an indicator showing the current level of risk to your ship. When green, there are no other ships within scanner range. Yellow indicates that there are objects within scanner range. When the indicator turns red, other ships have targeted you.

13 Date and Time


The current date and time, set to Galactic Cooperative of Worlds Mean Time.

Scanner Zoom

The zoom ratio displays the current magnification setting of the IFF scanner.

15 Space Compass

The Space Compass shows the direction of the target relative to the direction of the ship. The default target of the space compass is the planet. When inside the GCW Station Aegis, the compass will target the station.



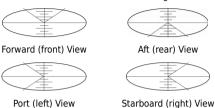
Additional compass targets may become available with the installation of OXPs. Refer to the individual OXPs documentation for more information.

† This compass target requires the Advanced Space Compass equipment to be installed in order to become selectable

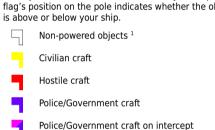
16 IFF Scanner

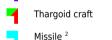
The IFF Scanner Grid shows the relative positions of all objects within scanner range of the ship. The V lines show which direction you are currently viewing. The rule lines show the scale the scanner is working in.

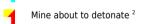
Heads Up Display



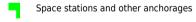
Each object is represented by a colour-coded flag and pole. The length and position of the flag pole represents the object's direction and distance from your ship. The flag's position on the pole indicates whether the object

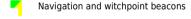


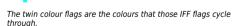




Witchspace cloud







Non-powered objects include asteroids, cargo pods, escape pods, and abandoned craft.

Certain OXPs will add extra types of munitions to Oolite. The game will use the missile or mine IFF flag to show

Note: The layout shown here is for the Faulcon deLacv Cobra Mk III which you are issued with at the start of the game. Other vessels may have alternative instrument configurations.





Gold

Platinum

Gem-stones

Alien Items

Equipment Guide	e	
Item	TL	Cost @
Advanced Navigational Array	7	2250
Advanced Space Compass	8	650
Beam Laser	5	1000
Docking Computers	10	1500
ECM Hardened Missile	10	350
ECM System	3	600
Escape Capsule	7	1000
External Heat Shielding	5	1500
Extra Energy Unit	9	1500
Fuel	All	Varies
Fuel Scoop	6	525
Galactic Hyperdrive	11	5000
Integrated Targeting System	12	1500
Large Cargo Bay	2	400
Maintenance Overhaul	7	Varies
Military Laser	11	6000
Military Shield Enhancement	14	47550
Mining Laser	11	800
Missile	2	30
Multi-Targeting System	6	325
Passenger Berth	6	825
Pulse Laser	4	400
Quirium Cascade Mine	7	2500
Remove Passenger Berth	2	100
Scanner Targeting Enhancement	12	450
Shield Boosters	11	14750
Target System Memory Expansion	9	1250
Unmount and sell all pylon-mounted weapons	2	20
Witchdrive Fuel Injectors	11	600
Wormhole Scanner	10	2395

Equipment damage can only be repaired in systems of that Tech Level or one lower. The listed prices apply only to GCW station shipyards. Prices may vary in other anchorages. Additional equipment can be obtained by installing OXPs. See the individual OXP documentation for more information on their cost and use.

		Price &		
Commodities	Min	Avg	Max	per
Food	2.0	5.0	8.0	t
Textiles	5.2	7.2	9.2	t
Radioactives	17.6	23.2	28.8	t
Slaves †	2.0	15.2	28.4	t
Liquor/Wines	19.2	29.2	39.2	t
Luxuries	78.0	90.2	102.0	t
Narcotics †	0.4	51.0	101.6	t
Computers	61.6	81.8	102.0	t
Machinery	46.8	56.6	66.4	t
Alloys	31.2	38.8	46.4	t
Firearms †	49.6	69.2	88.8	t
Furs	45.2	70.46	95.6	t
Minerals	10.0	12.0	14.0	t

Commodities Guide

21.2 † Trafficking in these commodities is illegal in all GCW member systems.

36.0

62.8

15.2

38.8

71.8

19.6

43.6

41.6 kg

80.8 ka

24.0 g

66.0 t

Combat Rank					
Rank	Kills				
Harmless	0				
Mostly Harmless	8				
Poor	16				
Average	32				
Above Average	64				
Competent	128				
Dangerous	512				
Deadly	2560				
Elite	6400				

General Information

Government Guide				
Risk	Туре			
Negligible	#	Corporate State		
▲ Low	\times	Democracy		
▼	*	Confederacy		
▲ Medium	Š	Communist		
▼		Dictatorship		
▲ High	(5)	Multi-Government		
▼	Ð	Feudal		
Extreme	\otimes	Anarchy		

Econo	omy (Guide
Produces	Icon	Туре
Advanced technology	్రద్ధి	Rich Industrial
▲ Basic technology and	ర్థాం	Average Industrial
Advance Materials	ogy and terials Poor In Mainly both Mainly Rich Agerals Average Average Rich Agerals Poor Agerage Rich Agerals Poor Agerage Rich Agerag	Poor Industrial
▲ Mixture of both	Ø III	Mainly Industrial
Mixture of both ▼		Mainly Agricultural
Advanced organics and	****	Rich Agricultural
Refined Materials ▼	686	Average Agricultural
Basic organics and Raw Materials		Poor Agricultural

	Legal Status
Status	The commander can expect
Clean ▼	Free travel and access to GCW Stations. Full protection by GALCOP Vipers.
Offender ▼	Free travel and access to GCW Stations. Limited protection by GALCOP Vipers, but could also be targeted at law enforcer's discretion. Small bounty on the commander.
Fugitive	Limited travel and access to GCW Stations. Actively targeted by GALCOP Vipers. Large bounty on the commander.

All commanders start as Clean, with any criminal acts reducing their legal standing. Performing services for the GCW will repair their reputation.

GCW Orbital Laws

Services

Defence Of GCW Space

By providing assistance to the Galactic Navy by the destruction of Thargoid Invasion Fleet craft.

Space Lane Hazard Clearance

Destruction of navigation hazards from the space lanes, i.e. asteroids and wreckage.

Termination Of Criminals

By providing assistance to the GALCOP by the destruction of Offender and Fugitive rated craft.

Crimes

Murder

The destruction of any law-abiding vessel with the resulting loss of life.

Piracy

Attacking any law-abiding craft to force them to discharge cargo.

Property Destruction

Attacking a Galactic Cooperative of Worlds Station, Rock Hermitage or other anchorages.

Trafficking

Leaving a GCW station with any of the following commodities on-board: Slaves, Narcotics or Firearms.



Career Choices

Bounty Hunting

Collect bounties for pirate/fugitive craft destroyed. Bounties are also paid if you capture/rescue the escape pods of the criminals/victims.

No additional equipment required. Recommend minimum of: Beam Laser, ECM, Fuel Scoop and Shield Booster be fitted before attempting this profession.

Carrier Service

With a big enough ship you can get paid for moving someone else's bulk goods from A to B. Contracts are available through the Interfaces screen.

Requires a ship with larger cargo bays. Recommend an Advanced Navigation Array be fitted.

Blast asteroids, scoop up the fragments and sell the minerals on the commodities market.

Requires a Fuel Scoop and Mining Laser. Recommend a Cargo Bay Expansion be fitted.

Passenger or Courier Service

With a passenger berth fitted, you take a traveller from point A to point B for profit. Small packages may also be carried without requiring extra equipment. Contracts are available through the Interfaces screen.

May require a Passenger Berth. Recommend an Advanced Navigation Array be fitted.

Attack other ships and steal their cargo, which will make you a fugitive very guickly. You will then have GALCOP, bounty hunters and opportunist commanders after you. Requires a Fuel Scoop and upgraded combat systems. Recommend fitting an Escape Pod.

Buy low-priced commodities on one world and sell at a higher price on another.

No additional equipment required. Recommend a Cargo Bay Expansion be fitted.

Trafficking In Illegal Goods

Illegal goods can be traded for massive profit. Doing so will eventually make you a fugitive and limit the systems you can trade in.

No additional equipment required. Recommend a Cargo Bay Expansion and upgraded combat systems be fitted.

Additional careers can be added by installing OXPs. Refer to the Oolite Wiki for more details.

Game Settings

Autosave - on / off

Automatically saves your game as 'autosave' before you leave a GCW Station.

Docking Clearance Protocol - on / off

Enables docking clearance requests for GCW stations (and some OXP stations)

Music - off / on / iTunes

Turns the in-game music on and off. The iTunes option is Mac only and will play selected iTunes playlists.

Sound Volume - sliding scale

Volume slider controls both in-game music and sound

Show Growl Messages Mac only

Select which level of incoming Growl notifications should be displayed (full screen only). See http://growl.info for more information about Growl.

Spoken Messages - off / on

Makes the computer read all messages, (if "on", Voice and Gender options are available)

Full Screen Mode width x height

Rotate through screen resolutions choices for full screen

Play in Window PC & Linux

Toggle between playing the game in the full screen or a window (on a Mac. use command-F).

Wireframe Graphics - on / off

Play Oolite with visuals reminiscent of the original Elite. This visual style does not alter the game speed.

Graphics Detail - minimum / normal / shaders / extra Changes the levels of in-game graphics detail. Higher settings may be unavailable on old hardware, and use more processing power

Gamma – sliding scale

Adjust the Gamma setting for Oolite to suit your display hardware.

lovstick Configuration

Assign many of the game actions to your joystick.

General Information

Iovstick Flight Controls

Roll

Direction axis for roll anti/clockwise.

Pitch

Direction axis for dive/climb.

Yaw

Direction axis for turn left/right.

Increase Thrust / Decrease Thrust

Buttons or direction axis to fly faster or slower.

Primary Weapon

Button to fire the energy weapon.

Secondary Weapon

Button to fire currently active pylon-mounted weapon or equipment.

Arm Secondary

Button to activate / target seek currently highlighted pylon-mounted weapon or equipment.

Disarm Secondary

Button to deactivate highlighted pylon-mounted weapon or equipment.

Cycle Secondary

Button to rotate through the available range of pylonmounted weapons or equipments.

Target Incoming Missile

Button to automatically target the incoming missile nearest to the player ship.

Weapons online toggle

Button to toggle weapons online / offline mode.

Prime equipment

Button to cycle through selectable equipment.

Activate Equipment

Button to activate primed selectable equipment.

Button to activate the Electronic Counter-Measure Systems.

Button to activate the ID Recognition System.

Fuel Injection

Button to activate the Witchspace Fuel Injectors.

Button to activate the Torus drive Hyperspeed systems.

Roll/pitch precision toggle

Button to toggle the degree of thrust relative to angle of the joystick.

Escape Pod

Button to activate the Escape Pod. if installed, Requires fast double press.

Joystick Flight Controls (continued)

Specialist Equipment

Button to toggle Specialist Equipment on / off

Take Snapshot

Button to capture a screen shot

View forward / aft / port / starboard

Buttons or axes to change the view screen direction.

Mouse Flight Controls

Fly by mouse control is only available when the game is in Full Screen mode.

Move Mouse Up and Down

Ship dives and climbs.

Move Mouse Left and Right

Roll anticlockwise and clockwise.

Left Mouse Button

Fire primary weapon.

Right Mouse Button

Zero flight roll and pitch.

With Caps Lock active and Left Mouse Button down:

Move Mouse Up and Down

External Camera rotates Up / Down

Move Mouse Left and Right

External Camera rotates Left / Right



Adder

OOLITE Reference Sheet

Observer's Guide

Beam Laser, 1 Missile

		30W X 8N X 451 M	
Speed/Thrust (Im)	0.24/0.030	Banks & Charge	C20
Roll & Pitch	NJ	Weapon Mounts	FM1
Cargo Space (t)	2	Hyperspace	yes
Sold at Tech Level	4	Base Price (cr)	65000
Rase Fauinment	Pulse Laser	l Missile	

Cobra Mk I			70w x 15h x 55l m	
	Speed/Thrust (Im)	0.26/0.025	Banks & Charge	E25
	Roll & Pitch	JF	Weapon Mounts	FA M1
	Cargo Space (t)	10	Hyperspace	yes
	Sold at Tech Level	4	Base Price (cr)	100000
	Base Equipment	Pulse Laser, 1	l Missile	

Gecko†			65w x 12h x 40l m	
	Speed/Thrust (Im)	0.30/0.045	Banks & Charge	H40
THE R	Roll & Pitch	OG	Weapon Mounts	FM1
	Cargo Space (t)	3	Hyperspace	no
The state of the s	Sold at Tech Level	N/A	Base Price (cr)	N/A

An agile compact ship favoured by couriers, customisers and professional racers.

Anaconda			75w x 60h x 170l m	
	Speed/Thrust (Im)	0.14/0.014	Banks & Charge	P30
	Roll & Pitch	DB	Weapon Mounts	All M7
	Cargo Space (t)	750	Hyperspace	yes
	Sold at Tech Level	8	Base Price (cr)	650000
, ,	Base Equipment	Pulse Laser, 3 Missiles		

The first truly effective solo fighter/trader ship, but now superseded by the Mk III.

•			•	
Cobra Mk III			130w x 30h x 65l m	
	Speed/Thrust (lm)	0.35/0.032	Banks & Charge	H40
	Roll & Pitch	JE	Weapon Mounts	All M4
	Cargo Space (t)	20	Hyperspace	yes
	Sold at Tech Level	6	Base Price (cr)	150000
	Base Equipment	Pulse Laser,	3 Missiles	

Krait † Speed/Thrust (Im) 0.30/0.035 Banks & Charge

Produced in unlicensed shipyards, this fighter is a favourite of pirates and assassins.

Roll & Pitch Weapon Mounts Cargo Space (t) Hyperspace no Sold at Tech Level Base Price (cr) Base Equipment Beam Laser

The biggest mass produced freighter available, built like an asteroid and steers like one.

Asp Mk II			65w x 20h x 70l m	
	Speed/Thrust (Im)	0.40/0.050	Banks & Charge	P30
	Roll & Pitch	JE	Weapon Mounts	FA M1
	Cargo Space (t)	N/A	Hyperspace	yes
	Sold at Tech Level	10	Base Price (cr)	375000
	Base Equipment	Pulse Laser,	1 Missile, MTS, STE	

The most successful medium size ship ever built and an excellent fighter/trader.

Constrictor †			54w x 10h x 60l m	
	Speed/Thrust (Im)	Unknown	Banks & Charge	?
	Roll & Pitch	Unknown	Weapon Mounts	?
	Cargo Space (t)	Unknown	Hyperspace	yes
	Sold at Tech Level	N/A	Base Price (cr)	N/A
	Base Equipment	Unknown		

A discontinued fighter design finding a new life in the professional racing circuit.

Base Equipment

Mamba †			65w x 12h x 55l m	
	Speed/Thrust (lm)	0.32/0.032	Banks & Charge	H30
1/2	Roll & Pitch	JG	Weapon Mounts	F M0
1 27 20	Cargo Space (t)	4	Hyperspace	no
and the same	Sold at Tech Level	N/A	Base Price (cr)	N/A
	Base Equipment	Beam Laser		

The civilian version of the Galactic Navy's premier long range scouting / commando craft.

Boa			65w x 60h x 115l m	
	Speed/Thrust (Im)	0.24/0.036	Banks & Charge	P30
	Roll & Pitch	NE	Weapon Mounts	All M4
	Cargo Space (t)	125	Hyperspace	yes
	Sold at Tech Level	6	Base Price (cr)	450000
	Base Equipment	Pulse Laser,	3 Missiles	

Currently under test by the Galactic Navy, the rumours say it's extremely deadly.

Escape Capsule			7w x 6h x 6l m	
1	Speed/Thrust (Im)	0.05/0.005	Banks & Charge	P30
	Roll & Pitch	AA	Weapon Mounts	N/A
	Cargo Space (t)	N/A	Hyperspace	no
	Sold at Tech Level	6	Base Price (cr)	1000
	Base Equipment	N/A		

Originally used in professional racing, this fighter is used by pirates and escorts alike.

Moray Star Boat			60w x 25h x 65l m	
	Speed/Thrust (Im)	0.30/0.032	Banks & Charge	H30
A Clark	Roll & Pitch	JG	Weapon Mounts	All M2
	Cargo Space (t)	7	Hyperspace	yes
	Sold at Tech Level	5	Base Price (cr)	126000
	Base Equipment	Pulse Laser, 3	3 Missiles	

The replacement for the ageing Python, with better performance and capacity.

Boa Cruiser / Mk II			65w x 60h x 115l m	
	Speed/Thrust (Im)	0.31/0.040	Banks & Charge	P32
22 10	Roll & Pitch	LE	Weapon Mounts	All M5
	Cargo Space (t)	175	Hyperspace	yes
	Sold at Tech Level	8	Base Price (cr)	495000
	Base Equipment	Pulse Laser,	5 Missiles	

Only technically a ship, the Escape Capsule is the primary lifeboat system of GCW ships.

Fer-de-Lance			45w x 20h x 85l m	
	Speed/Thrust (Im)	0.30/0.025	Banks & Charge	H45
	Roll & Pitch	RE	Weapon Mounts	All M2
	Cargo Space (t)	12	Hyperspace	yes
	Sold at Tech Level	8	Base Price (cr)	485000
	Base Equipment	Beam Laser, 2 Missiles, MTS, STE		

A multi-role ship, often seen as a medical or tourist craft. It's popular with pirates too.



Orbital Shuttle 1

Speed/Thrust (Im)	0.08/0.016	Banks & Charge	D10
Roll & Pitch	JD	Weapon Mounts	N/A
Cargo Space (t)	30	Hyperspace	no
Sold at Tech Level	N/A	Base Price (cr)	N/A
Base Equipment	None		

20w x 20h x 35l m

The long haul version of the Boa, trading some agility for more capacity and speed.

An agile and deadly assault class ship favoured by bounty hunters and the well-to-do.

Often unmanned, this ship is the GCW's primary in-system heavy cargo hauler.



Pvthon

OOLITE Reference Sheet

Observer's Guide

80w x 40h x 130l m Speed/Thrust (Im) 0.20/0.020 Banks & Charge ID All M2 Roll & Pitch Weapon Mounts Cargo Space (t) 100 Hyperspace ves Sold at Tech Level 4 200000 Base Price (cr) Pulse Laser, 1 Missile Base Equipment

An ageing design that's still popular with commanders needing a simple robust freighter.

Sidewinder Scout Ship †			65w x 15h x 35l m	
	Speed/Thrust (lm)	0.37/0.037	Banks & Charge	H25
	Roll & Pitch	NH	Weapon Mounts	F M0
	Cargo Space (t)	N/A	Hyperspace	no
	Sold at Tech Level	N/A	Base Price (cr)	N/A
	Base Equipment	Beam Laser		

A tough compact fighter popular with racers, freighter escorts and pirates alike.

Thargoid Warship †		180w x 40h x 180l m		n
0	Speed/Thrust (Im)	0.50/0.050	Banks & Charge	S40
	Roll & Pitch	JE	Weapon Mounts	All M5
	Cargo Space (t)	N/A	Hyperspace	yes
	Sold at Tech Level	N/A	Base Price (cr)	N/A
	Base Equipment	Thargoid Laser, ECM, 5 Robotic fighters		

The primary vessel of the Thargoid Invasion Fleet, Deadly and fights without fear.

Thargoid Roboti	38w x 9h x 36l m			
	Speed/Thrust (Im)	0.45/0.040	Banks & Charge	E30
	Roll & Pitch	JE	Weapon Mounts	F M0
	Cargo Space (t)	N/A	Hyperspace	no
	Sold at Tech Level	N/A	Base Price (cr)	N/A
	Base Equipment	Pulse Laser		

Small remote-controlled fighters designed to swarm their victims

Transporter †			30w x 10h x 35l m	
	Speed/Thrust (Im)	0.10/0.020	Banks & Charge	E30
	Roll & Pitch	JE	Weapon Mounts	All M0
	Cargo Space (t)	12	Hyperspace	no
	Sold at Tech Level	N/A	Base Price (cr)	N/A
	Base Equipment	None		

Predating the GCW, this ship serves as shuttle, cargo hauler and industrial platform.

iper †



50w x 16h x 55l m Speed/Thrust (Im) 0.32/0.032 Banks & Charge FM1 Roll & Pitch Weapon Mounts Cargo Space (t) N/A Hyperspace no Sold at Tech Level Base Price (cr) N/A Beam Laser, ECM, 1 Missile Base Equipment

GALCOP's mainstay patrol vessel, capable of dealing with the most deadly threat.

Viper Intercept	or †		50w x 16h x 55l m	
	Speed/Thrust (Im)	0.52/0.050	Banks & Charge	160
	Roll & Pitch	UJ	Weapon Mounts	F M3
	Cargo Space (t)	N/A	Hyperspace	yes
	Sold at Tech Level	N/A	Base Price (cr)	N/A
	Base Equipment	Military Laser, ECM, 3 Missiles		

GALCOP's best pilots fly these ships to fight threats of an interstellar scale.

Worm †			35w x 12h x 35l m	
	Speed/Thrust (Im)	0.11/0.012	Banks & Charge	C20
	Roll & Pitch	JE	Weapon Mounts	F MO
	Cargo Space (t)	2	Hyperspace	no
	Sold at Tech Level	N/A	Base Price (cr)	N/A
	Base Equipment	None		

A simple support craft, often seen as a ship's launch, lifeboat or miner.

Notes

- † Ships which are unavailable for purchase at the GCW station shipyards for the following reasons:
- GCW shippards specialise in currently manufactured models fitted with hyperspace drives.
- GCW shipyards will not deal in craft from unlicensed manufacturers.
- It is illegal for civilians to own Local Government, Galactic Navy and GALCOP ships. It
 is also illegal for civilians to be in possession of craft constructed outside of the
 Galactic Cooperative of Worlds.
- MTS stands for Multi-Target System. STE stands for Scanner Targeting Enhancement.
- Speed is measured against Light Mach, which is the maximum velocity a ship can reach before suffering relativistic effects.
- The ships' banks and charge rate are graded on the KeZecky scale. The higher letter (A
 being the lowest) and number value, the larger and faster charging the energy bank is.
- A vessel's agility is measured using the *Holdstock* method. The higher value of each letter (*A* being the lowest) the better the performance.
- Ships have laser mounts in the Forward, Aft, or All view screen directions. The number
 of pylons is shown by the M value.
- Cargo space is measured in GCW standardised 1 TC cargo canisters.
- The base price is calculated for craft with the base equipment fitted. Ships available for sale may be fitted with extra equipment, with a corresponding increase in price.
- Images shown here are not to scale and measurements are listed in metres.

Stations and Other Anchorages









Coriolis Station

Dodo Station

Ico Station

Rock Hermit

Other Objects









Beacon

Cargo Canister

Missile

Quirium Cascade Mine









Asteroid

Boulder

Splinter

Metal Fragment



Witchcloud

Oolite Reference Sheet by KZ9999.

Inspired by the OoliteRS by Darkbee / another_commander / Commander McLane Checking by: Disembodied, _ds_, Kaks, Commander McLane, Ahruman, Micha, another_commander and others.

Released under the Creative Commons - BY - NC - SA 3.0

Typefaces are the <u>Deja Vu</u> family.



Commander's Log

Solar System - Galaxy	1	Commander Status		Manifest			
GCW MT		Ship		Commodity	Quantity	Buy Price	Sell Price
Present System Destination System	Destination System	em Credits	Cargo Capacity				
Government	Government	Legal Status:	Combat Rating:				
Economy	Economy Economy		Outstanding Contracts				
Tech Level	Tech Level						
Notes							
Solar System - Galaxy		Commander Status		Manifest			
GCW MT Ship			Commodity	Quantity	Buy Price	Sell Price	
Present System	Destination System	Credits	Cargo Capacity				
Government Government	Government	Legal Status	Combat Rating				
Economy Economy		Outstanding Contracts					
Tech Level	Tech Level						
Notes							